Results of Operations for the First Half of the Fiscal Year Ending March 31, 2015

November 12, 2014

Cautionary statements

These materials are reference materials for the Summary of Consolidated Financial Results for the First Half of the Fiscal Year Ending March 31, 2015, which were issued on October 31, 2014, and have been drafted to provide additional explanation of the business performance in the consolidated fiscal year under review. Forecasts of future performances of Nihon Chouzai Co., Ltd. and its subsidiaries presented herein, as well as business plans and information on business development, are based on information available to the Company's management at the time these materials were prepared, and may be subject to pronounced changes, reflecting business risks and other uncertain factors. These materials are not promises by the Company regarding future performance. Actual results may differ from these forecasts for a number of reasons. These materials are not intended to solicit investment in the securities involved. Investors are requested to base their investment decisions on their own judgment.



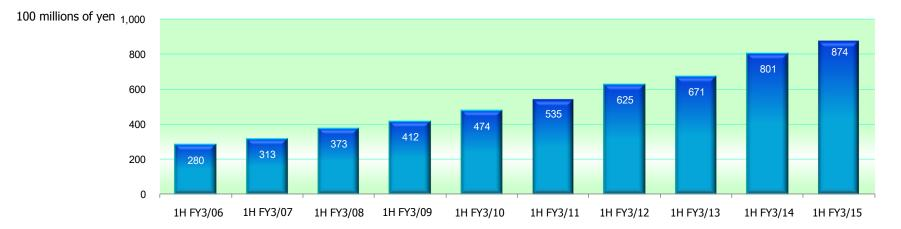
NIHON CHOUZAI Co., Ltd. (Stock code: 3341)

Copyright 2014 Nihon Chouzai Co., Ltd. All rights reserved.

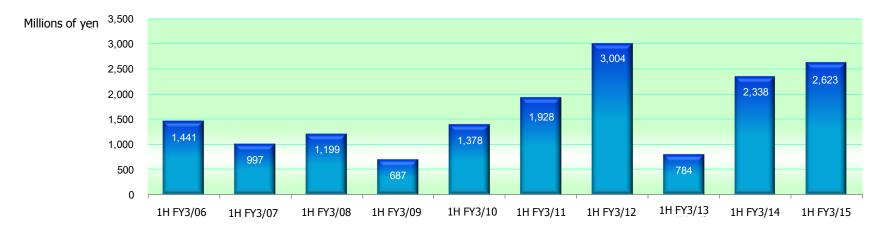
I. Results for 1H FY3/15

Page 2 D NIHON CHOUZAI

1H Consolidated Net Sales



1H Consolidated Operating Income



Page 3 Page 3 NIHON CHOUZAI

(Millions of yen)

	1H FY3/13	1H FY3/14	1H FY3/15	Difference	YoY growth rate
Net sales	67,115	80,136	87,418	7,282	9.1%
Cost of sales	57,222	67,575	72,571	4,996	7.4%
Gross profit	9,893	12,560	14,846	2,285	18.2%
% to sales	14.7%	15.7%	17.0%	-	-
SG&A expenses	9,108	10,222	12,223	2,000	19.6%
Operating income	784	2,338	2,623	284	12.2%
% to sales	1.2%	2.9%	3.0%	-	-
Ordinary income	544	2,049	2,318	269	13.1%
% to sales	0.8%	2.6%	2.7%	-	-
Net income	180	950	1,157	207	21.8%
% to sales	0.3%	1.2%	1.3%	-	-

*Non-deductible consumption taxes are included in SG&A expenses.

Consolidated Results: Sales by Business Segment

Page 4 Page 4 NIHON CHOUZAI

					(Millions of yen)
	1H FY3/14	1H FY3/15	Comp.	Difference	YoY growth rate
Dispensing pharmacy business	70,805	75,967	86.9%	5,162	7.3%
Non-prescription drugs	930	916	1.0%	-13	-1.5%
Pharmaceutical manufacturing and sales business	7,403	8,985	10.3%	1,581	21.4%
Medical professional staffing and placement business	1,927	2,465	2.8%	538	27.9%
Total	80,136	87,418	100.0%	7,282	9.1%



				(M	lillions of yen)	Main and a state
	1H FY3/14	1H FY3/15	Comp.	Difference	YoY growth rate	Major components SG&A expenses -Consumption taxes (Increased due to a rise in
SG&A expenses	10,222	12,223	14.0%	2,000	19.6%	tax rates)
Salaries and allowances	1,624	1,635	1.9%	10	0.7%	
Rents	1,052	1,088	1.2%	35	3.4%	
Consumption taxes	2,784	4,686	5.4%	1,902	68.3%	
R&D expenses	804	791	0.9%	-13	-1.6%	
* "Comp." percentages are relative to sales.						

Page 6 **D** NIHON CHOUZAI

			(Millions of yen)	
	End of Mar. 2014	End of Sep. 2014	Difference	Major components
Current assets	53,373	61,127	7,753	Current assets - Cash and deposits +1,685 - Merchandise and finished goods +4,988
Non-current assets	63,921	66,950	3,028	Non-current assets
Property, plant and equipment	42,123	45,575	3,451	 Construction in progress +3,117 Current liabilities Accounts payable-trade +4,542
Intangible assets	11,103	10,643	-459	- Short-term loans payable -3,800 - Current portion of bonds -7,000
Investments and other assets	10,694	10,731	37	Non-current liabilities - Long-term loans payable +14,162
Total assets	117,295	128,077	10,782	Net assets- Retained earnings+1,187
Current liabilities	55,666	50,195	-5,471	
Non-current liabilities	45,779	61,099	15,320	
Total liabilities	101,446	111,294	9,848	
Total net assets	15,849	16,783	934	



			(Millions of yen)	
	1H FY3/14	1H FY3/15	FY3/14	
Net cash provided by operating activities	1,672	1,502	6,243	Net cash provided by operating activities - Income before income taxes +2,289 - Depreciation +1,662 - Increase in notes and
Net cash used in investing activities	(6,848)	(3,394)	(14,510)	accounts payable-trade+5,089- Increase in inventories-4,976- Income taxes paid-1,434
Net cash provided by financing activities	7,771	3,575	8,782	Net cash used in investing activities - Purchase of property, plant and equipment -2,930
Net increase in cash and cash equivalents	2,595	1,682	514	Net cash provided by financing activities- Proceeds from long-termloans payable+17,200- Redemption of bonds-7,000
Cash and cash equivalents at beginning of period	14,513	15,027	14,513	 Decrease in short-term loans payable Repayment of long-term loans payable -1,976
Cash and cash equivalents at end of period	17,108	16,710	15,027	

Number of prescriptions at existing pharmacies increased despite the negative effects of large hospitals sending patients to smaller hospitals as a result of revisions to medical fees, and the extension of the prescription period. Earnings down because of 2014 NHI revision in drug prices.

(Millions of yen)

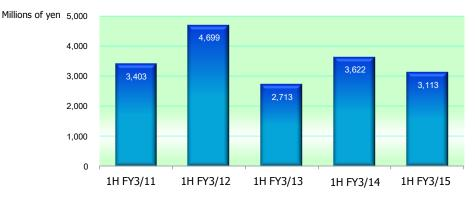
	1H FY3/13	1H FY3/14	1H FY3/15	Difference	YoY growth rate
Net sales	63,127	70,805	75,970	5,165	7.3%
Operating income	2,713	3,622	3,113	-509	-14.1%
% to sales	4.3%	5.1%	4.1%	-	-

(*Before eliminations for inter-segment transactions)



1H Segment Sales

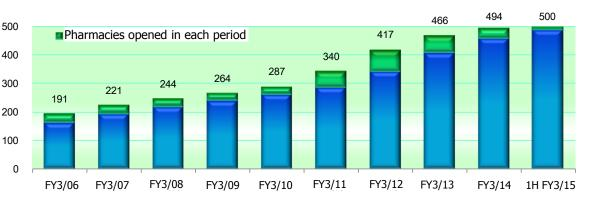
1H Segment Operating Income



Page 9 **NIHON CHOUZAI**

	1H FY3/15
No. of pharmacies opened	12
No. of pharmacies closed	6
Total no. of pharmacies (end of September)	*500

No. of Pharmacies at the End of Each Period



* Including one location specializing in the sales of general merchandise.

Pharmacies Opened in the First Half

	Opened in April		Opened in May			Opened in June	
Na	agayama Pharmacy	Tama City Tokyo	Oomagari Pharmacy	Daisen City, Akita		Kabukiza Tower	Chuo-ku, Tokyo
Sh	nin-matsudo Pharmacy	Matsudo City, Chiba	Irinaka-eki Pharmacy	Nagoya City, Aichi		Pharmacy Miyamasuzaka	
As	samizo Pharmacy	Sagamihara City, Kanagawa				Pharmacy	Shibuya-ku, Tokyo
	akamura-nisseki-eki narmacy	Nagoya City, Aichi					
	Opened in July		Opened in August				
Mi	itakadai Pharmacy	Mitaka City, Tokyo	Namegata Pharmacy	Namegata City, Ibara	iki		
Kc	osugi Pharmacy	Kawasaki City, Kanagawa	Koumyouike Pharmacy	Izumi City, Osaka			

Results of Operations for the First Half of the Fiscal Year Ending March 31, 2015

Copyright 2014 Nihon Chouzai Co., Ltd. All rights reserved.

Page 10 NIHON CHOUZAI

Number of prescriptions and unit prices increased at existing pharmacies. (Higher price per prescription was mainly due to the consumption tax increase and extension of the prescription period)

Nihon Chouzai Group: Store Sales by Year of Opening

(Millions of yen)

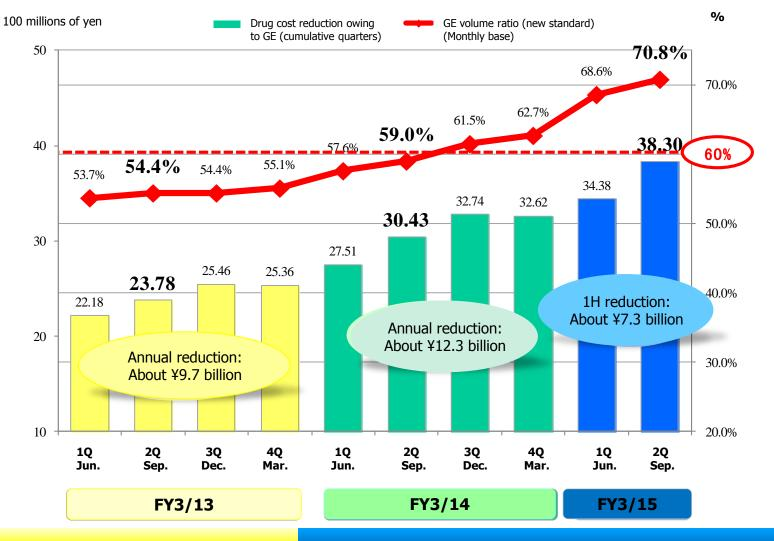
	No. of pharmacies at end of Sep. 2014	1H FY3/14	1H FY3/15	Difference	YoY growth rate
Existing pharmacies (- Mar. 2013)	450	68,955	71,326	2,371	3.4%
Opened FY3/14 (Apr. 2013 - Mar. 2014)	37	606	2,976	2,370	391.2%
Opened 1H FY3/15 (Apr. 2014 – Sep. 2014)	12	-	612	612	-
Others	-	161	23	-138	-85.4%
Total	499	69,723	74,939	5,215	7.5%

• Sales are only for prescriptions (do not include over-the-counter drugs, etc.) and are recorded when prescriptions are filled (no adjustment for returned prescriptions).

- Sales of pharmacies that were closed are included in the others category.
- The number of pharmacies does not include one location specializing in the sales of general merchandise.

Page 11 D NIHON CHOUZAI

More than 70% on a consolidated basis since July based on the new standard. Receipt of premiums for a generic drug dispensing system contributed to earnings.



Results of Operations for the First Half of the Fiscal Year Ending March 31, 2015

Copyright 2014 Nihon Chouzai Co., Ltd. All rights reserved.

Page 12 D NIHON CHOUZAI

Big increases in sales and earnings mainly because of stronger ties among group companies even though NHI drug price revisions lowered selling prices.

(Millions of yen)

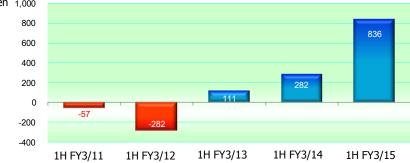
		1H FY3/13	FY3/13 1H FY3/14 1H		Difference	YoY growth rate
Net	sales	5,399	11,090	13,389	2,299	20.7%
Ope	rating income	111	282	836	553	195.6%
	% to sales	2.1%	2.6%	6.2%	-	-

(*Before eliminations for intra-segment transactions)



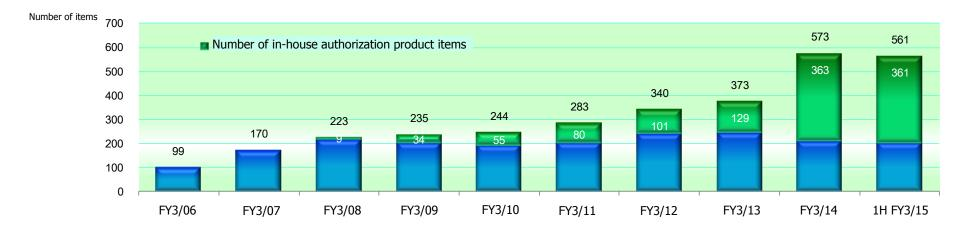
1H Segment Sales

1H Segment Operating Income



Page 13 DIHON CHOUZAI

Number of Product Items



New NHI Drug Listings for December 2014 (11 items)

Name	Name
Candesartan Tablets 2mg "JG"	Etizolam Tablets 0.25mg "JG"
Candesartan Tablets 4mg "JG"	Trichlormethiazide Tablets 2mg "JG"
Candesartan Tablets 8mg "JG"	Carvedilol Tablets 10mg "JG"
Candesartan Tablets 12mg "JG"	Carvedilol Tablets 20mg "JG"
Levofloxacin Tablets 250mg "CH"	Itopride hydrochloride Tablets 50mg "CH"
Levofloxacin Tablets 500mg "CH"	



Major New Products for NHI Drug Price Listing in December



Name	Similar product	Categories of drug efficacy
Candesartan Tablets "JG"	Blopress Tablets	A long-acting angiotensin II receptor antagonist
Levofloxacin Tablets "CH"	Cravit Tablets	An oral antibacterial agent for many uses
Carvedilol Tablets "JG"	Artist Tablets	A long-acting drug for the treatment of hypertension and angina

Sales Composition for Sales Composition for Distribution Channels Customer Categories Others Sales 3.2% companies 7.7% Private-practice Nihon Chouzai 14.0% 41.0% Pharmacies (external) Wholesale 35.4% 92.3%

* 1H FY3/15

- * Percentages are based on NHI drug prices.
- * Does not include contract manufacturing sales.

Page 15

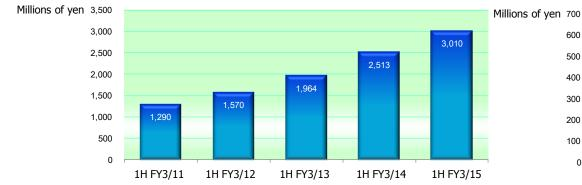
NIHON CHOUZAI

Demand for pharmacists remains high as the pass-rate for national examination for pharmacists fell sharply in Spring 2014 and the volume of work performed by pharmacists grows, partly for in-home healthcare. As a result, sales in this business grow steadily especially for the staffing services.

	1H FY3/13	1H FY3/14	1H FY3/15	Difference	YoY growth rate
Net sales	1,964	2,513	3,010	496	19.8%
Operating income	305	487	619	132	27.2%
% to sales	15.6%	19.4%	20.6%	-	-

(*Before eliminations for intra-segment transactions)

Page 16



1H Segment Sales

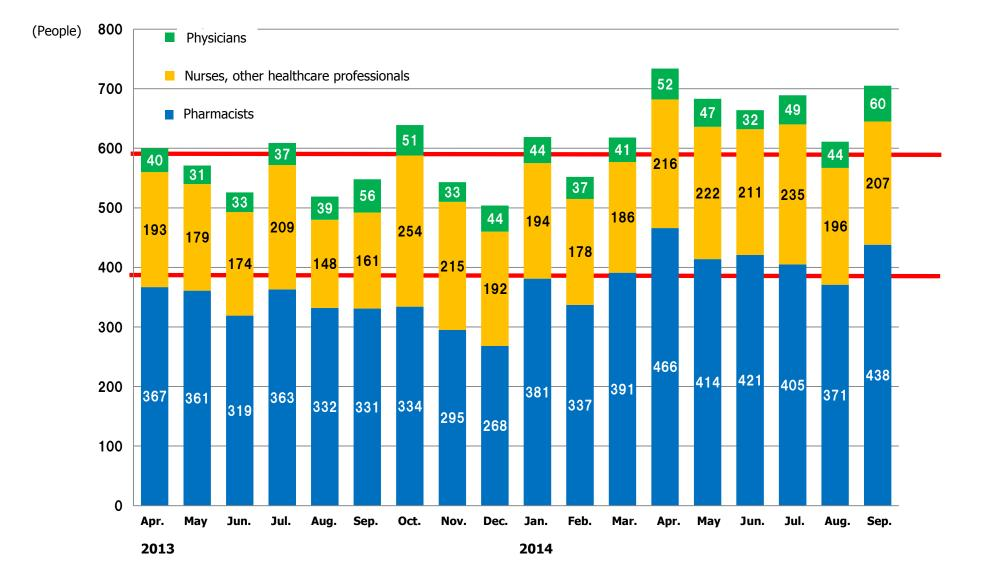
1H Segment Operating Income



NIHON CHOUZAI

(Millions of ven)



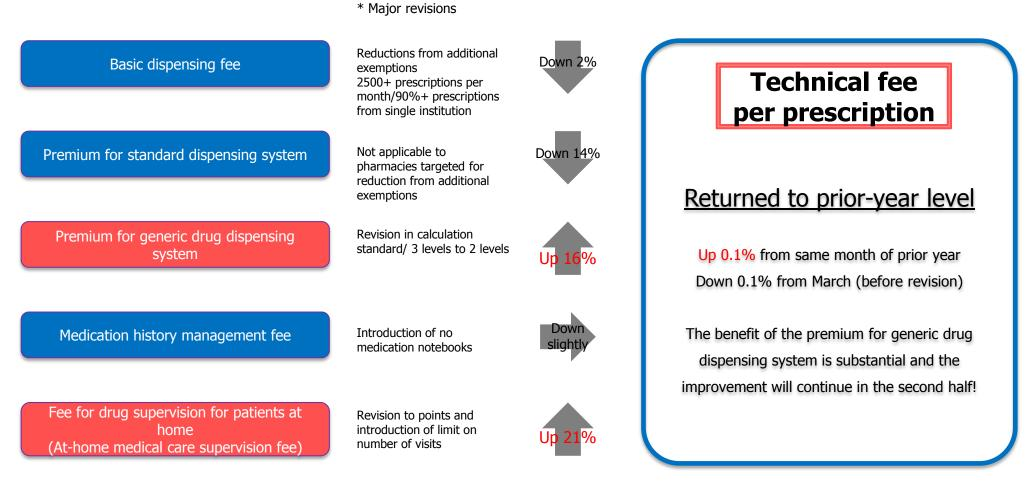


II. Business Development of the Nihon Chouzai Group

1. Dispensing Pharmacy Business (Nihon Chouzai)

Page 19 **NIHON CHOUZAI**

- Effect of NHI revisions in prescription dispensing fees and Nihon Chouzai responses
 - \checkmark Major items affected by the revisions (Based on prescription and technical fees as of September 2014)



*Change vs. same month of prior year

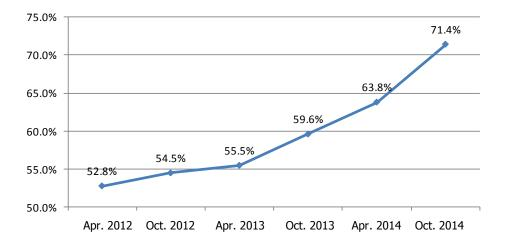
1. Dispensing Pharmacy Business (Nihon Chouzai)



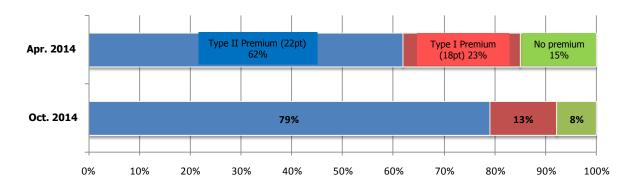
◆ Promoting the market penetration of generic drugs

✓ Average rate of generic drug utilization for all the company's pharmacies (volume basis)

July 2014: reached 70.0% → October 2014: 71.4% →→→ Expected to reach <u>85%</u> in FY3/16



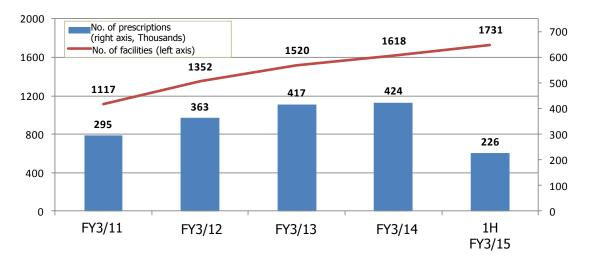
 ✓ Premium for generic drug dispensing system (as of October 2014 based on number of pharmacies) Type II (more than 65%, 22pt) <u>79%</u>, Type I (more than 55% less than 65%, 18pt) <u>13%</u>
 No premium (less than 55%) <u>8%</u>



1. Dispensing Pharmacy Business (Nihon Chouzai)



- Activities for at-home medical care and elderly care facilities
 - ✓ Drug supervision for patients at home (including guidance for at-home medical care) (based on number of pharmacies)
 September 2014: <u>35%</u> of pharmacies → Expanding to all pharmacies
 - ✓ Activities for elderly care facilities (1H FY3/15)
 Number of facilities served: 1,731 (Up 11% year on year)
 Number of prescriptions: 226,000 (Up 7% year on year)



Store openings

- ✓ Number of pharmacies 506 (November 2014, excluding one pharmacy specializing in the sale of general merchandise)
 Hospital-front pharmacies 362 (72%), MC (medical mall) pharmacies 56 (11%), "*Mentaid*" pharmacies 88 (17%)
- ✓ Continue to open pharmacies based on a precise plan and constantly seek opportunities to acquire high-quality pharmacies and companies

Results of Operations for the First Half of the Fiscal Year Ending March 31, 2015

2. Pharmaceutical Manufacturing and Sales Business (Nihon Generic, Choseido Pharmaceutical)

Expanding manufacturing operations

Nihon Generic

Tsukuba Plant N	Operating
Tsukuba Plant S (Phase I)	To start in 2015
Tsukuba Plant S (Phase II)	No decision on start of construction
No.2 Tsukuba Plant	No decision on start of construction
Kasukabe Plant (tentative)	To be acquired

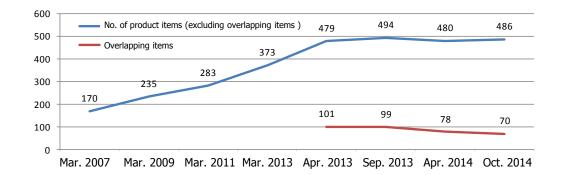
Choseido Pharmaceutical

Head Office Plant	Operating
No.2 Head Office Plant	To start in 2015
Kawauchi Plant	Operating

- → Plan to add production facilities and increase output capacity as sales grow
- ➔ Preparing for the widespread use of generic drugs in Japan

Number of product items

Nihon Generic (October 2014) Number of product items: 486 items (excludes 70 items that are also made by Choseido Pharmaceutical)



- → Number of items is about the same as at major manufacturers of generic drugs.
- → Plan to meet a broad range of requirements by selling supplementary products and improving efficiency regarding overlapping items made by Nihon Generic and Choseido Pharmaceutical.



3. Medical Professional Staffing and Placement Business, Pharmaceutical Consulting Business



Medical Resources (Medical Professional Staffing and Placement Business)

✓ Pharmacist Staffing and Placement Business

Since starting operations in 2000 (as JP Pharma Staff), has remained a pioneer in pharmacist staffing and placement services and ranks among the industry leaders in number of people registered and placed

- Physicians, Nurses, Other Healthcare Professionals Placement Business
 Steady growth in number of physicians and nurses registered and in placements
 Started placement service in 2014 for occupational therapists and physical therapists to meet growing demand
 - Providing the most suitable people to medical institutions, pharmacies and other locations nationwide as a comprehensive source of health care professionals

✓ Senior Care Facility Referral Service

This service meets the increasing need for information about senior housing facilities, for-profit nursing homes and other facilities for seniors.

◆ Japan Medical Research Institute (Pharmaceutical Consulting Business)

✓ Medical Information Big Data Service

Uses the analysis and assessment of prescription data to enable pharmaceutical and other companies to perform marketing activities more efficiently

Started providing daily data (RI PDS) in 2014

 \checkmark Consulting

Consulting and training services that target the practical needs of medical institutions, pharmaceutical companies and other organizations



Inquiries:

NIHON CHOUZAI Co., Ltd.

Corporate Planning Department, Investor Relations Group 37F GranTokyo North Tower, 1-9-1, Marunouchi, Chiyoda Ward, Tokyo 100-6737, JAPAN

TEL: +81-(0) 3-6810-0800 (general) E-mail: ir-info@nicho.co.jp IR website: http://www.nicho.co.jp/ir